

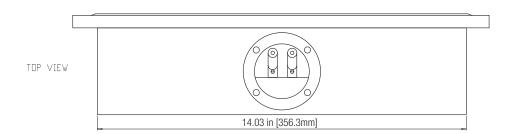
Features

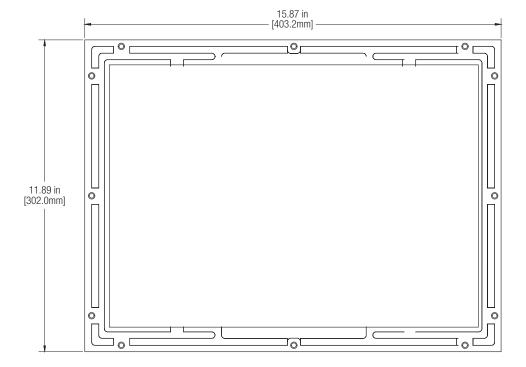
- One-piece design with 6.5-inch (165mm) woofer and single-element MF/HF transducer
- Proprietary FidelityGlass[™] acoustic panel and compression molded baffle
- Custom designed transducers with JBL premium acoustic crossover network
- Integrated wooden back box enclosure for reduced acoustic intrusion into adjacent spaces
- Loudspeaker system installs like a standard drywall patch
- Paintable surface can also be custom finished for complete invisibility

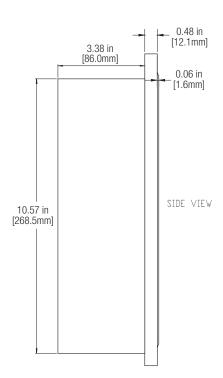
Specifications

- ▶ Description: 6.5-inch (165mm) 2-element Invisible Loudspeaker
- Nominal Impedance: 4 Ohm
- ► Recommended Amplifier Power: 50 100 Watts RMS
- ► Sensitivity: 83 dB/1W/1m measured in-room
- ► Frequency Response: 45 Hz 20 kHz (-6dB) measured in-room
- ► Driver Technology: Direct-coupled Transducers (HF) and Acoustic Levered Cone Woofer (LF)
- ▶ Panel Size: (H x W x D): 11-7/8" H x 15-7/8" W x 3-7/8" D (302mm H x 403mm W x 98mm D)









VIEW FROM REAR