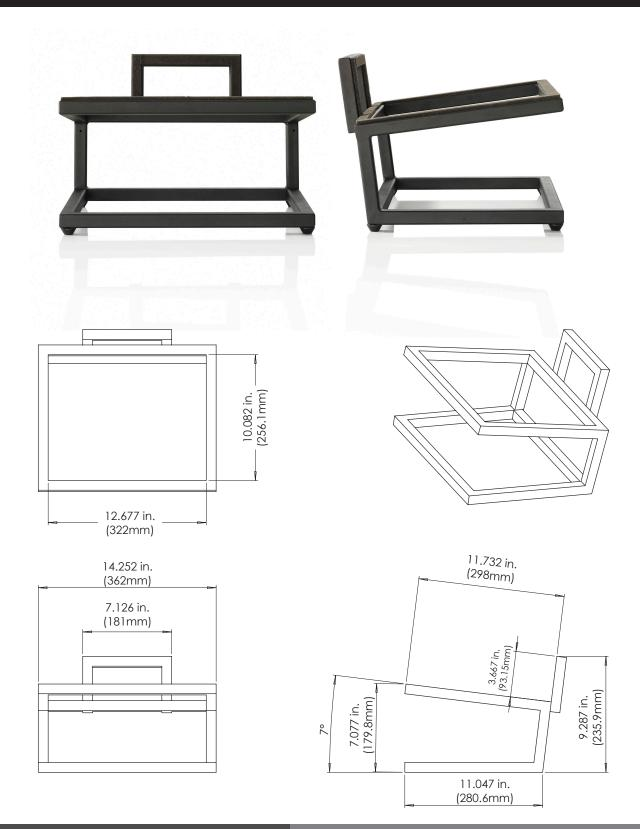
## **JS-120 Loudspeaker Stand**



#### Features

- Designed for the L100 Classic
- Also supports the original L100, L100A, L100 Century, 4312E, 4312SE, 4312G and 4319
- 4 rubber-tipped floor feet are included
- Packed and sold in pairs
- Metal construction with black finish

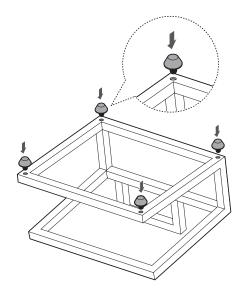
#### **Specifications**

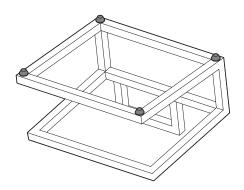
- ► Rear Height (bottom of speaker): 5.65" (143.4mm)
- ► Rear Riser Height: 9.29" (235.9mm)
- ► Rear Height (including riser): 9.29"
- ► Front Height (bottom of speaker): 7.075" (179.7mm)
- ► Tilt-back angle: 7 degrees
- ► NOTE: Feet are adjustable in height

# **JS-120 Loudspeaker Stand**

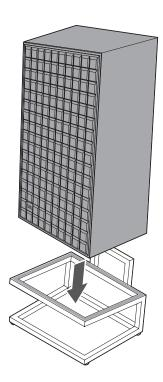
### **JS-120 LOUDSPEAKER STAND ASSEMBLY INSTRUCTIONS**

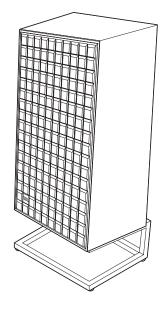
**Step 1** - Locate the parts (packed with the stand) that contains 4 pieces of rubber feet. Place the stand upside down and install the bottom base with rubber feet as shown below. Tighten the rubber feet in clockwise direction.





Step 2 - Place your loudspeaker as shown.





HARMAN International Industries, Incorporated 8500 Balboa Boulevard, Northridge, CA 91329 USA www.jblsynthesis.com © 2018 HARMAN International Industries, Incorporated. All rights reserved. JBL is a trademark of HARMAN International Industries, Incorporated, registered in the United States and/or other countries. Features, specifications and appearance are subject to change without notice.